How and What Our Graduates are Doing

### UU UNIVERSITY **Employment Profile for Business Administration Majors** John L. Grove College of Business Class of 2018

Collected Spring 2020

#### Who are their employers?

Listed below are some of the employers cited by the Class of 2018 graduates and their respective job titles:

### Employer

Appsential, LLC ArcBest Baker Tilly BDC **BDO USA LLP BDP** International **BK** Medical **Cerner Corporation** Cinteot Clark Associate's Commonwealth of Pennsylvania Business Analyst D & H Distributing DDC. ITS **Defense Logistics Agency** Deloitte Department of the Navy **DHL Supply Chain** Glatfelter Green Expert Technologies Hertz Corporation Insurity Intertek Leidos M & T Bank Maximus Merck & Co. Metz Culinary Management NAPA Transportation Inc. NewDay USA Northwestern Mutual Penske Truck Leasing PepsiCo RKL **RSC Solutions** SEL Investments SEK, CPAs & Advisors SERVPRO Smith Elliot Kearns STEM Healthcare TB Wood's Inc. TechWise Group Tenneco SP The Giant Company Volvo Construction Equipment Volvo Group WestRock Yourway

Job Title QA Analyst Manager Audit Staff Accountant **Experienced Audit Accounts** Tax Associate Logistics Coordinator Corporate Fleet & Contracts Analyst Senior System Engineer **Business Process Analyst** Vendor Analyst **Operations Analyst** Capital Asset Manager **Business Process Analyst** Solution Analyst-RPA Developer Financial Management Analyst **Operations Supervisor** IT Developer/Analyst Systems Analyst **Function Manager Business Analyst** Web/Software Developer Systems Analyst Commercial Portfolio Manager Data Analyst Business Consulting, Mkt Specialist **General Manager** Account Manager Account Executive **Financial Advisor Branch Rental Manager Customer Development Manager** IT Auditor Information Security Analyst Senior Fund Accountant Staff Associate Marketing Manager Staff Accountant **Business Analyst Buver Planner IT Customer Support Specialist** Product Mgt. Analyst/Mkt Coord. Coordinator, Campaign Marketing Logistics Engineer **Financial Analyst Logistics Planner** 

Supply Chain Coordinator

#### What are they doing?

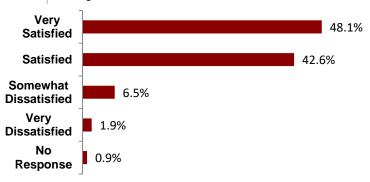
The 113 respondents\* were engaged in the following activities:

<u>Activity</u>	No.	Percent
Full time employment in major field **	66	58.4%
Full time employment in a related business field***	33	29.2%
Full time employment in a field unrelated to business	9	8.0%
Employed temporarily until desired position is available	1	0.9%
Employed part time	2	1.8%
Seeking employment	1	0.9%
In military service	0	0.0%
Pursuing an advanced degree full time	1	0.9%
Total	113	100.0%

\* Response rate was 31.7%.

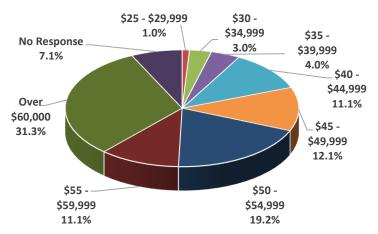
<sup>5</sup> 5 respondents pursue graduate studies and being full time employed in major field. \*\*\* 1 respondent pursuing graduate studies while being employed full time in a related business field.

### How satisfied are they with their first full-time position?



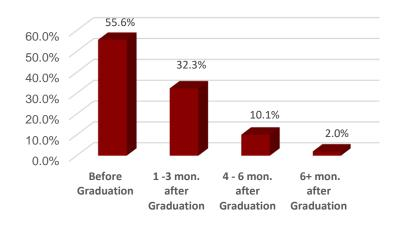
### What are their incomes?

Beginning salary ranges for graduates employed in their major or related business field:



### **Our Goal Is Your Success**

## How quickly did they find their first full-time career position?



Approximately 98% of the graduates secured their first full-time career position within six months of graduation.

### How important were the following factors in securing employment?

Factor	Very Important	Very or Somewhat Important
Work experience of any type	63.7%	93.8%
Coursework in major	45.1%	87.6%
Internship*/work experience in major	69.0%	81.4%
Business administration core courses	23.9%	74.3%
Leadership activities	33.6%	65.5%
Grade point average	20.4%	59.3%
University extra-curricular activities	21.2%	52.2%

\*59.3% of responders completed an internship while attending SU.

# How did they feel about their educational experience at Ship?

90.3% of 2018 business graduates felt that the BSBA program at SU prepared them well for their career.

95.6% of 2018 business graduates were satisfied with the overall educational experience provided at SU.

### What 2018 graduates say about Ship!

"Great Business program, I enjoyed my time at Ship."

"Shippensburg provided so much for their students and even continues to do so after you graduate."

"Loved my 4 years @ Ship!"

"The Grove College of Business provided me a high quality-high value AACSB accredited education. The faculty are well-qualified and put in the time, and the internship office is always helping to form networks with employers."

"Everyone in Ship is one big helpful community. It's nice to go to school somewhere in which all faculty, staff, and other students want to see you succeed."

"The John L. Grove CoB prepared me immensely for my career by offering relevant classes and wonderful extra-curricular opportunities."

## What graduate schools do they attend?

Some of the universities where 2018 graduates are pursuing an advanced degree include:

DeVry University Old Dominion University Shippensburg University Temple University University of Connecticut University of Maryland Baltimore County Villanova University

### For more information

This survey was conducted in the spring of 2020 by the staff in the office of the dean of the John L. Grove College of Business. Further information about the business majors within the college or this survey may be obtained by contacting:

> John L. Grove College of Business Dean's Office 1871 Old Main Drive Shippensburg University Shippensburg, PA 17257 Phone: (717) 477-1620 FAX: (717) 477- 4003

#### www.ship.edu/business

For more information on past employment surveys, visit: www.ship.edu/Business/Alumni Information/Employment Profiles



Shippensburg University is an equal opportunity educational institution. Direct requests for disability accommodations and other inquiries to the Office of Disability Services, Horton Hall 120, Shippensburg University, 1871 Old Main Drive, Shippensburg, PA 17257-2299, 717-477-1329, ods@ship.edu.